

## HEAVY DUTY BRUSHLESS ALTERNATOR

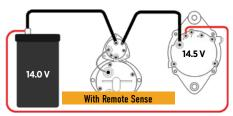


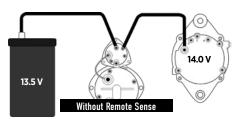
## HIGH EFFICIENCY = FUEL ECONOMY

Go to delcoremy.com to calculate your savings when you install a 38SI.

## **FEATURES & BENEFITS**

- Brushless Advantage: fewer moving parts means less wear and longer life
- **Equipped with Remote Sense** which can reduce battery charge time by 50%





Remote Sense utilizes a second wire that reads the actual voltage at the battery. This signals the alternator to boost its output to compensate for the voltage drop, ensuring 14 Volts at the battery. The proper voltage forces more current into the battery bringing it to a full state of charge between vehicle stops.

- **OE approved,** assuring OE quality and performance for aftermarket replacements
- **Superior output** producing up to 215 Amps at road speed and 121 Amps at idle
- Warranty: 3 year/unlimited miles (Applicable to U.S. and Canada only)

# High efficiency translates to less engine horsepower requirements, resulting in substantial fuel savings.

Real time operating data was collected on several vehicle applications for the overall vehicle and electrical system. The following chart shows the fuel cost savings over a typical life cycle by increasing the alternator efficiency from 60% to 72%.

#### **FUEL SAVINGS**

| VEHICLE TYPE<br>& Miles Driven | AVERAGE<br>CURRENT | FUEL COST<br>WITH A 60%<br>EFFICIENT<br>ALTERNATOR | FUEL COST WITH<br>A 72% EFFICIENT<br>ALTERNATOR (40SI) | SAVINGS |
|--------------------------------|--------------------|--|--|---------|
| Line Haul Tractor (500k mi)    | 84 Amps            | \$4,534  | \$3,778  | \$756   |
| City Tractor (350k mi)         | 40 Amps            | \$2,235  | \$1,863  | \$372   |
| School Bus (250k mi)           | 102 Amps           | \$9,040  | \$7,533  | \$1,057 |

Based on diesel fuel at \$4/gal

### **SPECIFICATIONS**

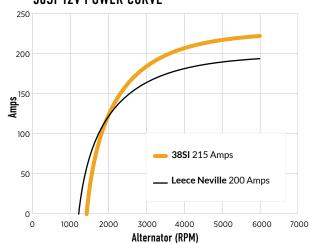
| Performance Output     | 12V/215 Amps (121 Amps at idle)               |  |  |  |
|------------------------|---|--|--|--|
| Maximum Speed          | 8,000 RPM Continuous; 10,000 RPM Intermittent |  |  |  |
| Rotation               | Clockwise                                     |  |  |  |
| Temperature Rating     | 130°C/266°F                                   |  |  |  |
| Mounting               | Pad Mount                                     |  |  |  |
| Efficiency             | 72 %  |  |  |  |
| Weight                 | 30.4 lbs/13.8 kg                              |  |  |  |
| <b>Stator Diameter</b> | 5.98 in/152 mm                                |  |  |  |
| Length                 | 9.99 in/253.8 mm                              |  |  |  |

# 38SI™ HEAVY DUTY BRUSHLESS ALTERNATOR

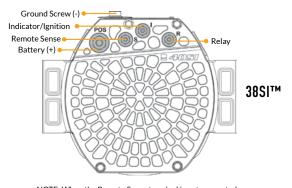
### **COMPETITIVE COMPARISON**

| SPECS             | DELCO REMY 38SI              | LEECE NEVILLE  |  |
|-------------------|------------------------------|----------------|--|
| Temp. Rating      | 130°C/266°F                  | 125°C/257°F    |  |
| Average Efficency | 72%                          | 62%            |  |
| Max Output        | 215 Amps                     | 200 Amps       |  |
| Stator Diameter   | 5.98 in/152 mm               | 6.61 in/168 mm |  |
| Length            | 9.99 in/253.8 mm 11 in/280 m |                |  |
| Remote Sense      | Standard                     | Optional       |  |

### **38SI 12V POWER CURVE**



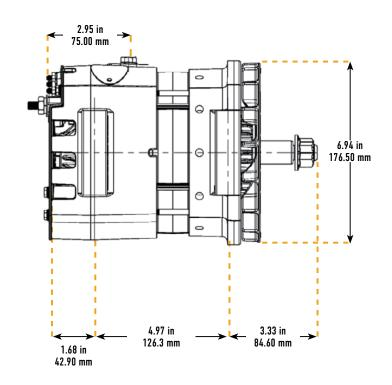
#### **INSTALLATION**



### $NOTE: When the \ Remote \ Sense \ terminal \ is \ not \ connected, \\ the \ alternater \ operates \ and \ regulates \ voltage \ normally.$

### **COMPETITIVE INTERCHANGE DATA**

| MOUNTING           | PART#           | OUTPUT<br>(AMPS) | PART#              | SALES#               | OUTPUT<br>(AMPS) |
|--------------------|-----------------|------------------|--------------------|----------------------|------------------|
|                    | DELCO REMY 38SI |                  | LEECE NEVILLE      |                      |                  |
| Pad <b>8600707</b> |                 |                  | BLP2362GH          | BLD/P                | 200              |
|                    |                 |                  | BLP2357GH          | BLD/P                |                  |
|                    |                 |                  | Melco / Mitsubishi |                      |                  |
|                    | 215             | AM0071           | A200               | 200                  |                  |
|                    |                 | Bosch            |                    |                      |                  |
|                    |                 | AL9962SB         | Long Haul          | 200                  |                  |
|                    |                 |                  | AL9921LL           | Long Haul<br>Extreme | 200              |





For Customer Service or Technical Assistance call 800-372-0222

01 | 2024 DELCOREMY.COM

